COUNTRY FACT SHEET:

SPAIN



General information

Capital: Madrid

Surface area: 505.992 km2 Official language(s): Spanish

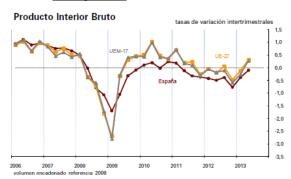
Currency: Euro

Trading language(s): Spanish

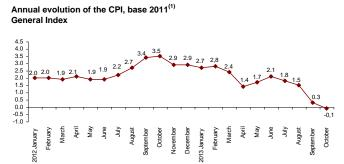
Population: 46, 7 million (2013) Unemployment rate: 25,98 (2013) Households: 17.391.500 (2013) Average household size: 2,6 (2013)

Key macroeconomic indicators

GDP growth

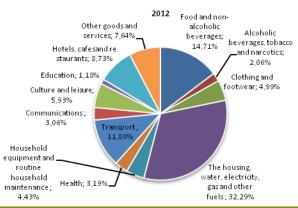


Consumer and food price inflation



(1) The last piece of data refers to the flash estimate

Consumer spending breakdown



Principal import sources food & drink

Principales orígenes de las importaciones españolas de Alimentación y Bebidas



Food industry structure

- Spanish Food and Drinks Industry had in 2012 a turnover of 86.298 million euros.
- First industry in Spanish Economy accounting for a 10% of GDP
- Composed of 30.000 companies (96,2% of which are "pymes" –small and medium-), employing 439.675 people or 20% of manufacturing workforce
- Food and Drinks exports reached in 2012, 22.078 million euros, while imports went to 19.052 million eur.

Grocery retail structure

- High fragmentation of the Spanish Trade channels is the main feature. 65% of consumption takes place in-home while 35 out-of-home
- > Top 6 chains account for over 62% of total grocery Modern Retail Market
- Retail environment dominated by Supermarkets: 50% Small/Traditional Supermarkets, 47% Big Supers, 2,4% Hypermarkets.
- Almost 50% of the sector is handled by foreign companies. French and German chains heavily present in Spain: **Hypermarkets / Supermarkets**: *Carrefour, Auchan*; **Discount Stores**: *Lidl, Dia*; **Cash & Carry**: *Makro*
- Food Service highly attractive despite decline in consumption due to changing habits. 300.000 outlets for on-premise consumption.
- Impulse & Convenience growing fast in last 5 years up to 120.000 outlets. Difficult to evaluate.
- On-line purchasing still relatively low market share.





COUNTRY FACT SHEET:

SPAIN



Major grocery retailers

Group	No. of stores -2012-	Food turnover 2012 (in m. EUR)	Market share (%)	Employees #	Positioning
A MERCADONA	1.411	17.522	20,30	74.000	Total buying experience with EDLP
B CARREFOUR	385	8.030	11,90	28.777	Assortment and satisfaction
C DIA	2.925	4.317	11,70	19.392	Proximity discount
D EROSKI	1.571	5.890	9,90	39.862	Adapted locally
E ALCAMPO	301	4.487	5,90	16.400	Price and Assortment



Foodservice structure

- High Fragmentation: 250.000 outlets recognised by Nielsen to 350.000 by FERH
- Almost 95% of the sector is handled by individuals or family owned businesses. Remaining 5% with ZENA, VIPS, RESTALIA, etc.
- Route-To-Market: Distribution environment dominated by local/regional players
- Heavy pressure on margins: increase of Private Label brands, cooking solutions, ready to serve products, flexible working patterns, etc.

Main food shows

- > ALIMENTARIA Barcelona (31 March to 3 April) every 2 years in April, international food and drinks trade show.
- SALÓN DE GOURMETS Madrid (10, 11, 12 y 13 de marzo de 2014). International Fine Food & Beverage Fair, leader in the Spanish delicatessen sector and one of the world's most renown trade fairs of its kind
- FENAVIN Ciudad Real every 2 years. The Spanish wine industry's most important global trade fair
- ➤ MILLESIME Madrid, annual.
- FRUIT ATTRACTION once a year (October). Fruit and Vegetables Trade Show

Main trade magazines

- Publicaciones Alimarket, S.A. market lider in Spain. Daily and monthly magazine. Annual Reports.
- Mercasa edits Distribución y Consumo, bimestral
- > ARAL-Monthly magazine and web page
- Trade Spain and Trade Latin America are published by Market Intelligence Ltd, which also publishes Eurofruit Magazine.

Consumer behaviour today & expected food trends – Opportunities for Flemish food exporters

- ➤ **Healthy eating & nutritional** products: development of products offering well being, balanced diets, healthy positioning, gluten-free ...
- Convenience: covering all categories of products, Convenience is an in-depth trend which can revolutionize a market (E.g.: lunch solutions for the Ready meals category)
- ➤ **Organic market +Natural products** are a growing trend. Consumers are demanding products which promote simple manufacturing processes along with a simple marketing message.

EVALUATION OF MARKET AND OPPORTUNITIES

- Food in Spain is, after housing, the main expenditure for consumers (25% of total spending) with a per cap. consumption of 2.193 eur/head
- Spanish buyers are open to products from abroad as long as they bring something new to the category. Main imports: vegetables, fish products, dairy. Tourists market is highly attractive
- Huge potential in retail, seeking for innovation, which is highly fragmented (5 major players only 55 % of som) mostly due to the regionalization of consumption patterns
- ➤ Good balance between branded products and private labels (58% vs 42% approx.)
- > Purchasing/logistics are very efficient but Route-to- Market complicated due to trade structure and regionalization



